AACR 2018 Abstract #5565

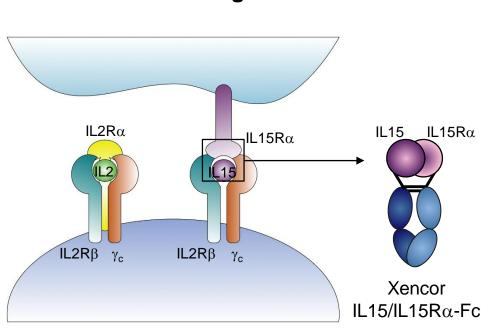


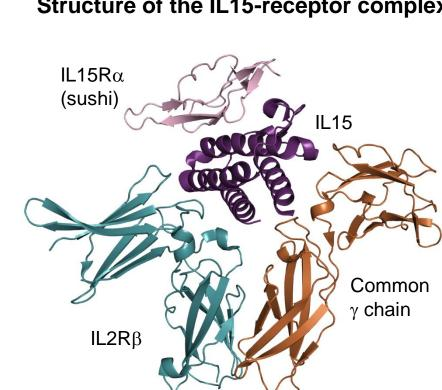
Matthew J. Bernett, Rajat Varma, Christine Bonzon, Rumana Rashid, Liz Bogaert, Ke Liu, Suzanne Schubbert, Kendra N. Avery, Irene W. L. Leung, Nicole Rodriguez, Sung-Hyung Lee, Yoon Kim, Connie Ardila, Nargess Hassanzadeh-Kiabi, Umesh S. Muchhal, Seung Y. Chu, Gregory L. Moore, John R. Desjarlais

Introduction

- IL15 is a highly active cytokine that stimulates NK and CD8+ T cells
- Unlike IL2, IL15 avoids biased Treg activation
- The IL15/IL15R α complex is presented in *trans* to NK and CD8+ T cells expressing IL2R β and the common gamma chain (γ_c)
- The recombinant IL15/IL15R α heterodimer is highly active and exclusively targets IL15 to IL2R β/γ_c expressing cells
- To create a long-acting IL15 therapeutic, we engineered IL15/IL15Rα heterodimeric Fcfusions using Xencor's well-validated suite of Fc domains
- We found that potency-reduced variants are more active in vivo due to enhanced exposure and engineered IL15 at the IL2R β/γ_c interface to optimize in vivo pharmacodynamics
- Addition of our extended half-life Fc domain (Xtend®) further enhanced in vivo half-life and provided even greater sustained exposure

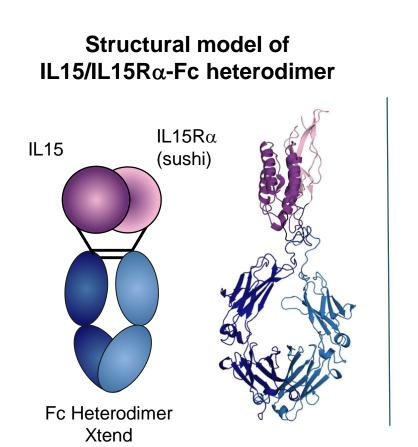
IL2 and IL15 share IL2R β and γ_c receptor interactions; Structure of the IL15-receptor complex rationale for design of IL15/IL15R α -Fc

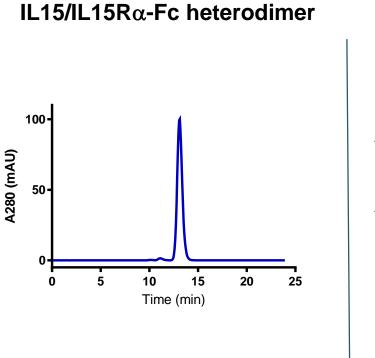


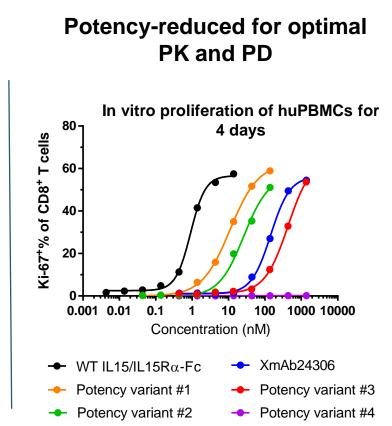


IL15/IL15Rα-Fc heterodimers are engineered for optimal activity with reduced in vitro potency and extended in vivo half-life

Analytical SEC of purified

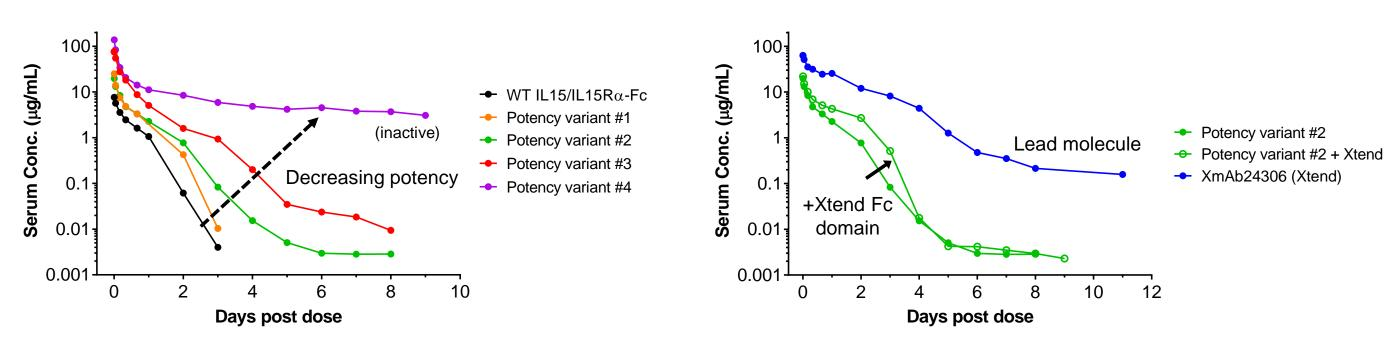






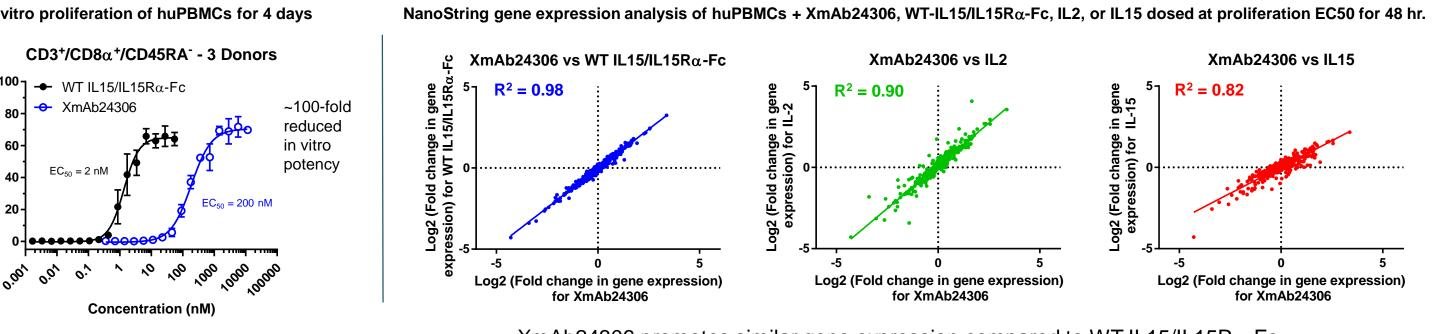
- Potency-reduced IL15/IL15Rα(sushi domain) is attached to Xencor's well-validated heterodimeric
 Fc domain
- The Fc domain is further modified to eliminate FcγR interactions and contains Xtend Fc technology to promote longer half-life and extended pharmacodynamics (PD)
- IL15/IL15Rα-Fc are produced in high yields and purified by standard methods

Potency reduction and Xtend technology combine to improve in vivo half-life in monkeys



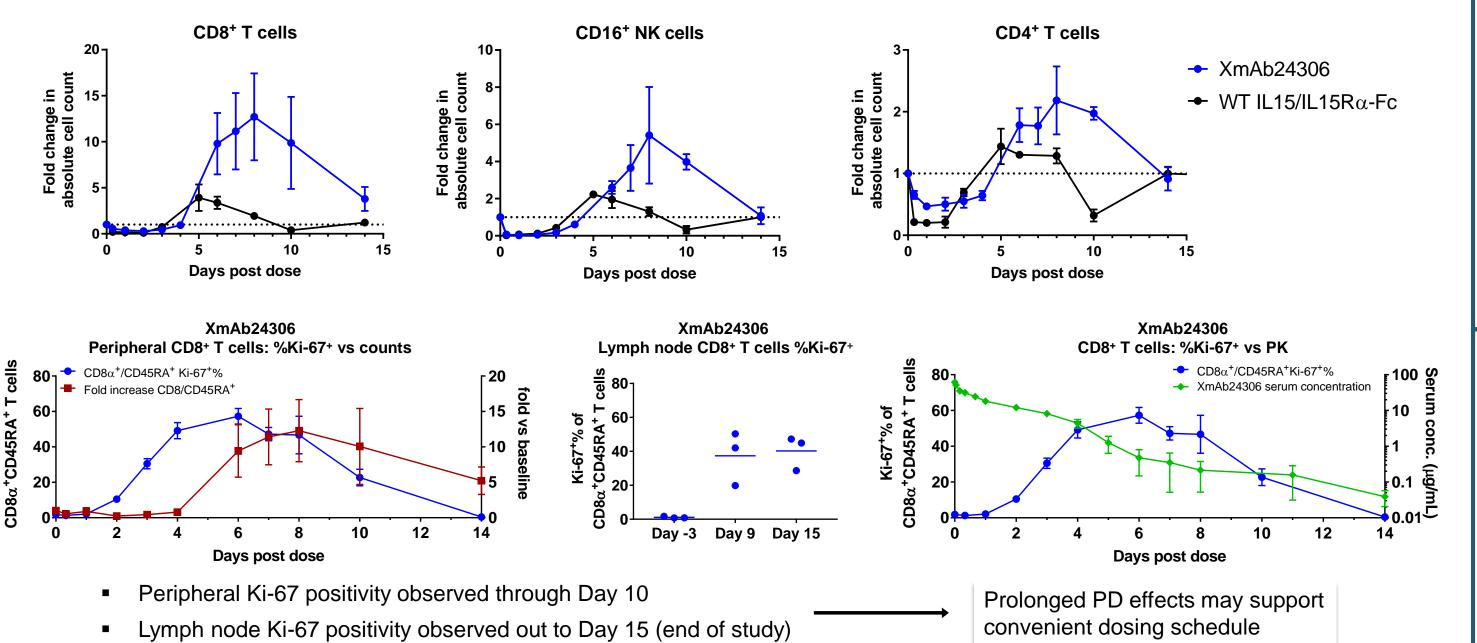
- We identified that IL15/IL15R α -Fc variants engineered with substitutions to reduce potency demonstrated a dramatic inverse correlation of in vitro potency and in vivo half-life in monkeys
- The addition of Xencor's Xtend Fc domain (enhanced affinity to FcRn @ pH 6) further increases half-life
- XmAb24306 was selected as the lead due to optimal combination of potency and half-life

Potency reduction does not impact gene expression pattern when adjusted for dose

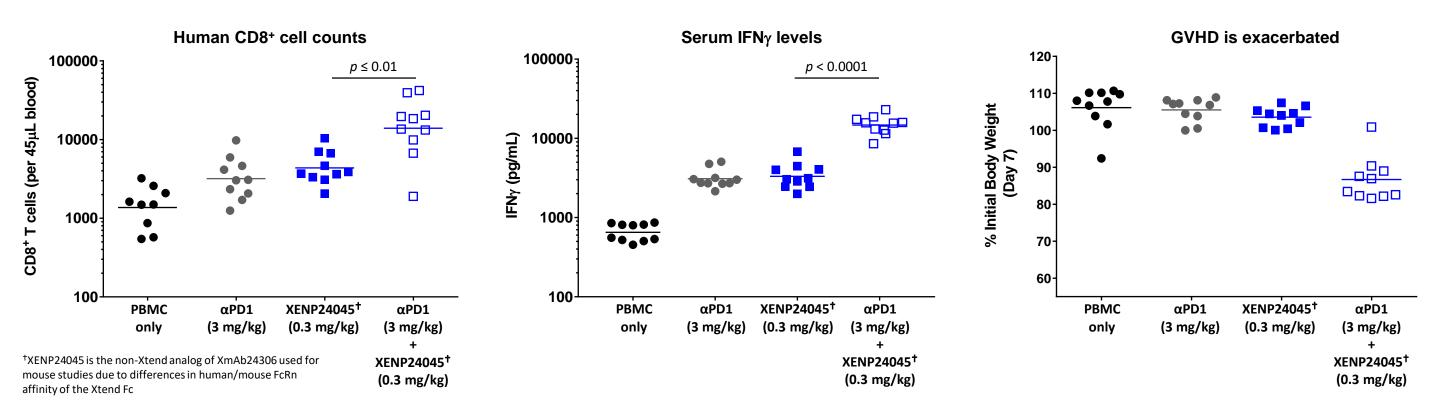


- XmAb24306 promotes similar gene expression compared to WT IL15/IL15Rα-Fc
- XmAb24306 promotes similar gene expression compared to IL2 and IL15

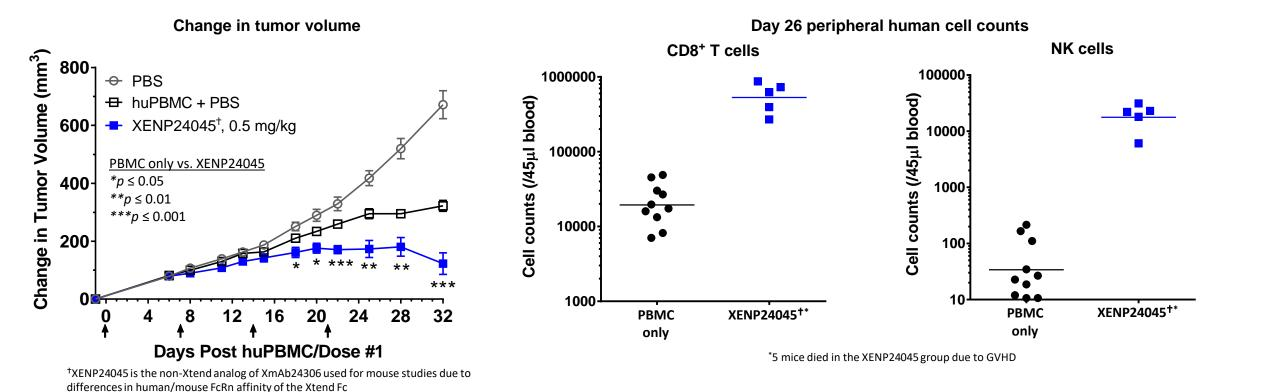
Potency-reduced candidate XmAb24306 promotes enhanced and sustained lymphocyte expansion in monkeys compared to WT IL15/IL15Rα-Fc



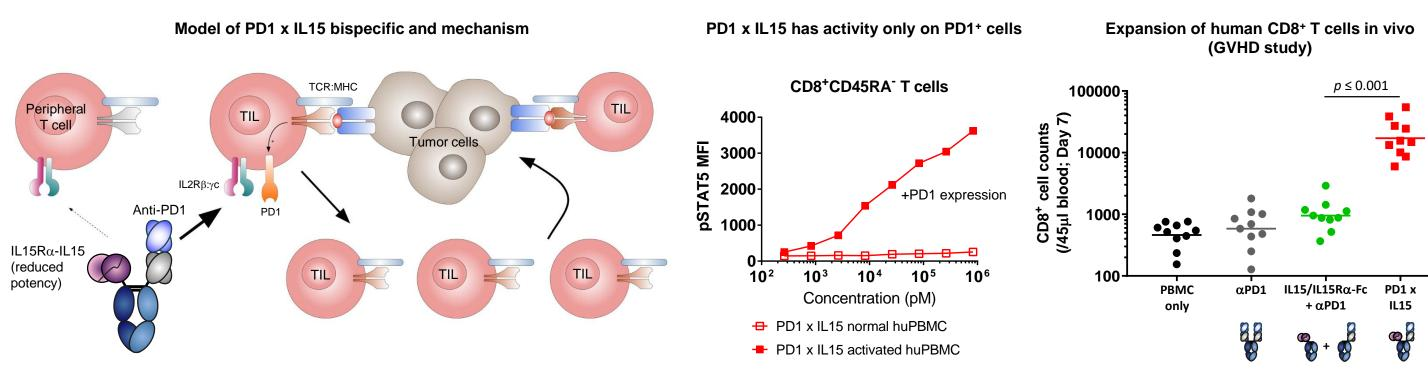
Potency-reduced IL15/IL15R α -Fc combines with anti-PD1 and promotes T cell proliferation and IFN γ production in huPBMC-engrafted NSG mice (GVHD model)



Potency-reduced IL15/IL15R α -Fc promotes expansion of CD8+ T cells and NK cells, and significantly reduces tumor size in a huPMBC-pp65-MCF7 xenograft model



Reduced potency platform expansion: TIL-selective targeting of IL15



Conclusion

- Potency-reduced IL15/IL15Rα-Fc heterodimers have been produced using Xencor's heterodimer and Xtend Fc domains
- An inverse correlation of in vitro potency and in vivo clearance was observed, with reduced potency variants allowing higher in vivo doses and enhanced lymphocyte proliferation due to more sustained exposure
- XmAb24306 consists of a reduced potency IL15/IL15Rα combined with an extended half-life Fc domain. The
 combination results in sustained in vivo lymphocyte proliferation and may allow a less frequent dosing schedule.

Contact: jrd@xencor.com